

Corporate and Business Update

(Issued in conjunction with the Quarterly Report for the Quarter Ended 30 September 2020)

Kuala Lumpur, 27 November 2020 - 5.00pm

Positive Results from North Sabah Production Enhancement Projects and CRPS Fund Raising

Highlights

- Hibiscus Petroleum announced earnings before interest, taxes, depreciation and amortisation ("EBITDA") of RM65.3 million and a profit after taxation ("PAT") of RM10.0 million for the financial quarter ended 30 September 2020 ("Current Quarter").
- The Group sold 842,790 barrels ("**bbls**") of crude oil in the Current Quarter. Three offtakes were conducted; two from North Sabah and one from Anasuria.
- The North Sabah asset exceeded gross oil production of 20,000 bbls per day in September 2020; peak last achieved in 2014 under the previous operator.
- New Opportunities: Successful fund-raising of Islamic Convertible Redeemable Preference Shares ("CRPS") of RM203.6 million to date; will be used for potential targeted acquisitions in Southeast Asia.

Introduction

This Corporate and Business Update covers a business update for the Current Quarter and provides commentary on the operational and financial performance of the Group.

Operational Updates

Health Safety Security & Environment (HSSE)

Our initiatives to combat the spread and impact of COVID-19 within our organisation continue, with various measures taken both on land and offshore at North Sabah and Anasuria. These include "workfrom-home" rotations for office-based staff and offshore teams being segregated as much as reasonably practical whilst conducting operations in case of any potential quarantine scenario. There is also a focus on having a reasonable level of backup resources to ensure business continuity. Safety attire and procedures to transport personnel by helicopter have also been materially improved. Despite the alarming spike in cases throughout Malaysia, including in Sabah, we are pleased to report that to date, operations have proceeded safely without material disruption.

Awards

With measures in place, both the North Sabah and Anasuria assets have been performing satisfactorily. We are pleased to disclose the following awards and achievements for production operations in Malaysia and the United Kingdom ("UK"):

North Sabah Operations:

- Malaysia Upstream Awards 2020
 - Best Emerging Petroleum Arrangement Contractor
 - Wells Excellence Category GOLD Award
 - Drilling Excellence Category BRONZE Award

Anasuria Operations:

Six years without a Lost Time Incident on the Anasuria FPSO achieved in October 2020

Production

Malaysia South China Sea

North Sabah PSC: Production Operations

The table below provides a summary of key operational statistics for the North Sabah asset, based on SEA Hibiscus Sdn Bhd's ("SEA Hibiscus") 50% participating interest, for the Current Quarter and for the prior three financial quarters:

| | Unit | July to September 2020 ² | April to June 2020 | January to March 2020 | October to December 2019 |
|---|---------|---|--------------------------|-----------------------------|--------------------------------|
| Average uptime | % | 86 | 94 | 89 | 93 |
| Average gross oil production | bbl/day | 16,895 | 18,780 | 17,395 | 17,076 |
| Average net oil production | bbl/day | 6,251 | 6,949 | 6,436 | 6,318 |
| Total oil sold | bbl | 592,453 | 249,387 | 611,367 | 671,452 |
| Average realised oil price ¹ | USD/bbl | 39.46 | 31.79 | 47.72 | 70.19 |
| Average OPEX per bbl (unit production cost) | USD/bbl | 17.08 | 10.27 | 13.05 | 12.23 |

Figure 1: Operational performance for the North Sabah asset.

Notes to Figure 1:

The average uptime of the North Sabah production facilities of 86%, achieved during the Current Quarter, is lower when compared to the financial quarter ended 30 June 2020 ("Preceding Quarter") mainly due to the commencement of planned maintenance activities as well as jacket shutdown due to the drilling of the four wells of the St Joseph Minor and Major Sands Redevelopment. Consequently, average gross oil production decreased by 10% during the Current Quarter when compared to the Preceding Quarter.

¹ The average realised oil price represents the weighted average price of all Labuan crude sales from SEA Hibiscus.

² Figures for the period July 2020 to September 2020 are provisional and may change subject to the PSC Statement audit and that they are pending Petroliam Nasional Berhad ("PETRONAS")'s review.

Two crude oil offtakes were conducted in the North Sabah asset in the Current Quarter with a total of 592,453 bbls of oil, net to SEA Hibiscus, sold at an average oil price of USD39.46 per bbl.

Average OPEX per bbl for North Sabah increased to USD17.08 per bbl when compared to the Preceding Quarter due to lower production and higher OPEX in the Current Quarter because of planned maintenance activities. The OPEX per bbl metric is expected to decrease in the Next Quarter due to lower expected OPEX spending with the conclusion of planned maintenance activities on the back of higher expected crude oil production (as further outlined below).

In terms of capital expenditure, the North Sabah asset incurred RM86.2 million during the Current Quarter mainly due to the commencement and execution of the St Joseph Minor and Major Sands Redevelopment.

North Sabah PSC: St Joseph Minor and Major Sands Redevelopment

PETRONAS had on 26 June 2020 approved the St Joseph Minor and Major Sands Redevelopment Field Development Plan ("FDP") which entailed drilling of three infill wells targeting the Minor Sands and one infill well targeting the Major Sands. Drilling operations commenced when the rig made her final approach on 29 June 2020. All four wells were successfully drilled and completed in the Current Quarter.

St Joseph Minor Sands Redevelopment achieved first oil on 29 August 2020 and St Joseph Major Sands Redevelopment achieved first oil on 14 September 2020. The initial production rates from these new St Joseph infill wells based on stabilised well tests are at 2,200 bbls per day, on target with the FDP. As a result of this incremental production, the North Sabah asset successfully recorded daily cumulative production exceeding 20,000 bbls per day for several days in September 2020. This peak production level for the North Sabah asset was last attained in 2014. The project is expected to add life of field gross reserves of 3.98 MMstb.

The project completed with the rig demobilising from the platform on 23 September 2020.

UK North Sea

Anasuria Cluster: Production Operations

As of 30 September 2020, the Company's indirect wholly-owned subsidiary, Anasuria Hibiscus UK Limited ("Anasuria Hibiscus UK") has been involved in the joint operations of the Anasuria asset for over four years.

Figure 2 shows the operational performance achieved by the asset, based on Anasuria Hibiscus UK's 50% participating interest, for the Current Quarter, as well as for the prior three financial quarters:

| | Units | July to September 2020 | April to June 2020 | January to March 2020 | October to December 2019 |
|--|-----------|------------------------------|-----------------------|-----------------------------|--------------------------------|
| Average uptime | % | 94 | 85 | 89 | 85 |
| Average net oil production rate | bbl/day | 2,753 | 2,539 | 2,802 | 2,680 |
| Average net gas export rate @ | boe/day | 330 | 322 | 375 | 288 |
| Average net oil equivalent production rate | boe/day | 3,084 | 2,861 | 3,177 | 2,968 |
| Total oil sold | bbl | 250,337 | 0 | 238,605 | 249,704 |
| Total gas exported (sold) | mmscf | 182 | 176 | 205 | 159 |
| Average realised oil price | USD/bbl | 41.99 | - | 50.59 | 68.67 |
| Average gas price | USD/mmbtu | 0.44∞/ 1.45# | 0.39∞/ 1.17# | 1.09∞/ 2.80# | 1.62∞/ 4.02# |
| Average OPEX per boe | USD/boe | 17.53 | 14.29 | 14.92 | 22.64 |

Figure 2: Operational performance for the Anasuria asset.

Notes to Figure 2:

@ Conversion rate of 6,000 standard cubic feet ("scf") per boe.

For Cook field.

For Guillemot A, Teal and Teal South fields.

boe – bbl of oil equivalent.

 $mmscf-million\ standard\ cubic\ feet.$

mmbtu – million British thermal units.

The average uptime and average daily oil equivalent production rate achieved at the Anasuria asset for the Current Quarter of 94% and 3,084 boe per day exceeded that of the Preceding Quarter. One crude oil offtake was conducted at Anasuria during the Current Quarter, in which 250,337 bbls of oil net to Anasuria Hibiscus UK was sold at an average realised oil price at USD41.99 per bbl. The average OPEX per boe in Anasuria for the Current Quarter was USD17.53 per boe which is higher than USD14.29 per boe in the Preceding Quarter.

In September 2020, a scale squeeze operation was conducted on Guillemot P3 well which contributed to an increase in OPEX per boe compared to the Preceding Quarter. Consistent with the Preceding Quarter, a combination of a reduction in costs due to the lower oil price environment, deferral of activities to mitigate COVID-19 risks as well as the optimisation in timing of one-off activities in Calendar Year 2020 ("CY2020") has contributed towards a low OPEX per boe.

Operationally, a significant review of our operating strategies, maintenance systems, and organisational capability continues, as part of an overall initiative to carefully manage costs. The performance of the wells is also being monitored actively and continuous efforts are being put in to optimise production. We are currently on track to achieve our target of reducing the OPEX per boe to USD18.5 per boe over CY2020.

Planning also continues for a 40-day offshore turnaround of the Anasuria FPSO in FY2021. This turnaround will be to improve the reliability and integrity of the Anasuria FPSO as well as to ensure a safe working environment. Several minor production enhancement projects are also included in the planned scope of this turnaround.

In terms of capital expenditure, Anasuria Hibiscus UK incurred a relatively minor amount of approximately RM2.6 million primarily for the upgrade & replacement of facilities on the Anasuria FPSO. No major CAPEX is planned for Anasuria in CY2020.

<u>UK North Sea – Marigold Cluster</u>

The Marigold Cluster comprises the following licenses and fields with discoveries:

- 50% interest in P198 Block 15/13a ("Marigold");
- 50% interest in P198 Block 15/13b ("Sunflower"); and
- 100% interest in P2366 Blocks 15/18d and 15/19b.

The development concept for the Marigold Cluster continues to be optimised to take advantage of the low crude oil price environment and the resultant reduction in oilfield service company rates. Given the current COVID-19 situation, it is likely that the Final Investment Decision for this project is now expected in 2021 with first oil being achieved in 2023.

Australia – Bass Strait Cluster

The Bass Strait Cluster comprises the following:

- 100% interest in the VIC/L31 Production License ("VIC/L31")
- 75.1% interest in the VIC/P57 Exploration Permit ("VIC/P57")
- 50% interest in the VIC/P74 Exploration Permit ("VIC/P74")

In addition, we have a 11.68% interest in 3D Oil Limited ("**3D Oil**"), a company listed on the Australian Stock Exchange.

Given the Group's focus on Malaysia and the UK, oil price volatility and current travel restrictions, we have deferred our development plans for our Bass Strait Cluster. As a result, we recognised provisions for impairment in licences within this Cluster (specifically VIC/L31 and VIC/P57) in the Preceding Quarter.

On 8 October 2020, we announced that Carnarvon Hibiscus Pty Ltd ("Carnarvon Hibiscus"), an indirect wholly-owned subsidiary of Hibiscus Petroleum, completed its acquisition of 50% interest in VIC/P74 (the "Permit").

Carnarvon Hibiscus entered into an assignment agreement with 3D Oil, for the Permit on 8 May 2020 ("Assignment Agreement"). Upon satisfaction of the conditions precedents in the Assignment Agreement which included the approval of the Assignment Agreement, and registration of the Supplementary Instrument for the Assignment Agreement by the Australian National Offshore Petroleum Titles Administrator ("NOPTA"), Carnarvon Hibiscus entered into a Joint Operating Agreement with 3D Oil on 23 July 2020 and submitted the same, together with the Instrument of Transfer and Deed of Cross Charge for the Permit (collectively the "Instruments"), to NOPTA for approval and registration. NOPTA's approval was obtained on 7 October 2020, and the Instruments were registered on the same date, thereby facilitating the completion of Carnarvon Hibiscus' acquisition.

Financial Performance

The Group's revenue base has grown stronger since we completed the acquisition of a 50% participating interests in the 2011 North Sabah EOR PSC on 31 March 2018, to add to the contribution from the Anasuria Cluster in the UK.

Under the current relatively low oil price environment, the Group has continued to focus on cost optimisation activities. The OPEX are being controlled by a combination of reduction in costs due to

the lower oil price environment, deferral of activities to mitigate COVID-19 risks as well as the optimisation in timing of one-off activities in CY2020. The careful management of costs to maintain low operational expenditure and the delivery of production enhancement projects have been key towards obtaining a low unit production cost structure in both the North Sabah and Anasuria assets.

Some key financial based performance metrics are shown in the charts below.

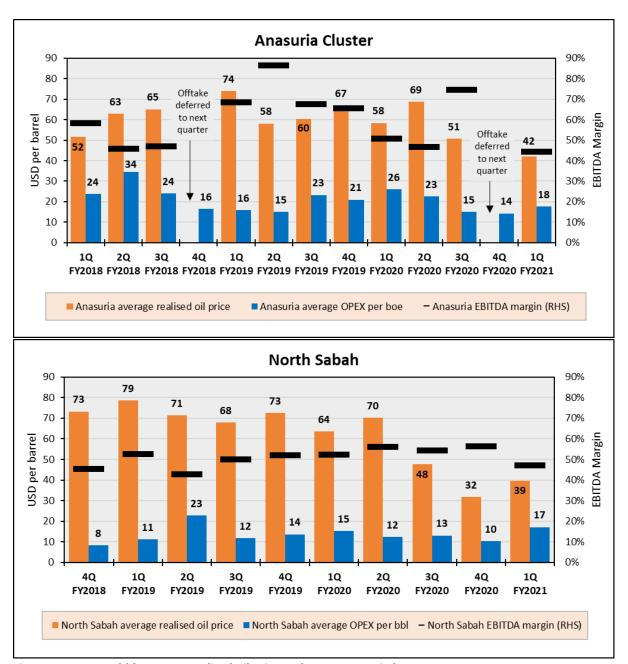


Figure 3: OPEX per bbl, average realised oil price and EBITDA margin by asset.

Note to Figure 3: North Sabah's EBITDA margins in 4Q FY2018 and 4Q FY2020 exclude the impact of negative goodwill of RM93.8 million and reversal of unrecovered recoverable costs of RM78.2 million respectively.

| For the quarter ended | Unit | 30 Sep 2020 | 30 Jun 2020 | 31 Mar 2020 | 31 Dec 2019 | 30 Sep 2019 |
|---------------------------------|--------|----------------|----------------|----------------|----------------|----------------|
| Revenue | RM Mil | 145.5 | 39.5 | 175.9 | 271.8 | 159.3 |
| EBITDA/(LBITDA) | RM Mil | 65.3 | (100.8) | 94.7 | 142.3 | 77.1 |
| PAT/(LAT) | RM Mil | 10.0 | (145.2) | 28.5 | 51.2 | 16.2 |
| Basic earnings/(loss) per share | sen | 0.63 | (9.14) | 1.79 | 3.23 | 1.02 |

Figure 4: Highlights from the Group's Profit or Loss Statement for the last five financial quarters.

Note to Figure 4: Includes provisions for impairment of oil and gas assets of RM196.3 million in 4Q FY2020.

| As at | Unit | 30 Sep 2020 | 30 Jun 2020 | 31 Mar 2020 | 31 Dec 2019 | 30 Sep 2019 |
|--------------------------|--------|----------------|----------------|----------------|----------------|----------------|
| Total assets | RM Mil | 2,492.3 | 2,426.2 | 2,619.2 | 2,567.8 | 2,553.2 |
| Shareholders' funds | RM Mil | 1,196.8 | 1,221.3 | 1,366.0 | 1,290.1 | 1,261.6 |
| Cash and bank balances * | RM Mil | 96.3 | 77.3 | 57.1 | 87.2 | 179.5 |
| Total debt | RM Mil | Nil | (49.2) | (48.7) | Nil | Nil |
| Net current liabilities | RM Mil | (91.2) | (48.8) | (41.5) | (53.5) | (103.9) |
| Net assets per share | RM | 0.75 | 0.77 | 0.86 | 0.81 | 0.79 |

Figure 5: Highlights from the Group's Balance Sheet for the last five financial quarters.

New Opportunities

As disclosed in the Preceding Quarter, Hibiscus Petroleum is focused on building scale in areas where we are already present. Priority will be given to assets that demonstrate strong production potential coupled with cost optimisation opportunities.

As part of our plans to acquire production assets in Southeast Asia, on 9 September 2020 we announced the raising of up to RM2.0 billion through the private placement of CRPS. This was approved by our shareholders at an Extraordinary General Meeting held on 3 November 2020.

The purpose of the fund-raising exercise is to be in a position to secure quality assets at relatively low valuations as the oil and gas industry is currently hit by the impact of the pandemic and climate change activism. We expect to capitalise on the eventual recovery in oil prices, which based on analysis by Rystad Energy, is expected from 2021 onwards.

This CRPS will be issued in tranches based on potential acquisition windows and will be sized to minimise dilutive effects to existing shareholders, taking into account the requirements of financial institutions that are supporting the debt component of various bids being contemplated for submission.

To date, we have successfully raised a total of RM203.6 million via the issuance of 203.6 million Islamic CRPS, the largest CRPS issuance this year.

^{*} Omits restricted cash and bank balances.

Oil Market Outlook

Over the last few weeks, several factors have positively impacted oil markets.

Rebound in Global Economic Growth Rates and High Rates of Efficacy of COVID-19 Vaccines

The International Monetary Fund, in their 7 October 2020 World Economic Outlook report, projected that the global economy would rebound by 5.2% in Calendar Year 2021 ("CY2021"). The same report forecasted a 4.4% decline in CY2020. As oil demand normally mirrors the direction of economic activity, these growth figures bode well for stronger oil prices from the second half of CY2021 as existing inventory is reduced and oil markets rebalance.

The rebound in economic activity looks even more likely as since mid-November 2020, several reputable pharmaceutical companies have announced that their COVID-19 vaccines have demonstrated high rates of medical effectiveness. Approvals for the widespread application of these vaccines are currently underway. Oil prices have responded positively to this news and the expectation is that various COVID-19 vaccines will be widely distributed by the second half of CY2021.

OPEC+ Compliance

OPEC is expected to hold its ministerial meeting on 30 November and 1 December 2020 to decide crude oil production quotas for early CY2021. Initially, it was expected that there would be a tapering-off of quotas that are currently in place for the OPEC+ partners but given the recent peace deal brokered at the end of September 2020 between various factions in Libya, crude oil production from this country is thought to have reached 1.2 million bbls per day in mid-November 2020 (from levels of 100,000 bbls per day earlier in the year). As a result of this development, it is expected that the OPEC+ partners will not lift quotas, thus enabling Libyan crude to be accommodated and prices to remain stable.

Contraction of US Crude Oil Supply

The US Energy Information Administration ("**EIA**") expects US crude oil production to decline to an average of 11 million bbls per day in the second quarter of CY2021 (Figure 7 by the EIA) because new drilling activity is unlikely to generate enough supply to offset declines from existing wells given that US onshore rig count has dramatically dropped in CY2020 (Figure 6 by Rystad Energy).

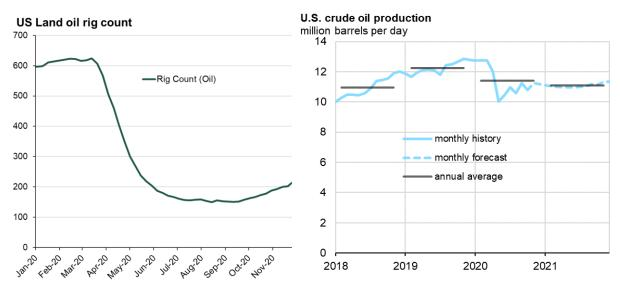


Figure 6: US Land Oil Rig Count Figure 7: US EIA Crude Oil Production forecast

Oil Price Outlook

Global liquids supply and demand balances, current base case Implied stock change (million bpd) Implied stock change Liquids Supply (rhs) Products Demand (rhs) 25 102 100 98 20 96 94.2 94.3 94.3 93.8 94 93 (92 15 90 88 23.5 10 86 Unless OPEC+ adjusts tapering 84 from Jan-21, market 82 OPEC+ wants to re-create 13.6 5 oversupplied \$45 mini-bull cycle of 80 5.5 summer 78 4.5 0.7 0.5 0.2 76 0 74 72 70 -5

Figure 8: Rystad Energy global liquids supply and demand, as of 23 November 2020.

In summary, as shown in Figure 8 above, Rystad believes that the extension of OPEC+ cuts into 2021 would be vital to ensuring a balanced oil market and consequently a stable oil price. On 17 November 2020, OPEC's Joint Ministerial Monitoring Committee met and reaffirmed their commitment to full compliance with production cuts. Their recommendations will be provided to OPEC and OPEC+, who are expected to meet on 30 November 2020 and 1 December 2020 respectively, with Rystad expecting decisions on future cuts to be announced then.

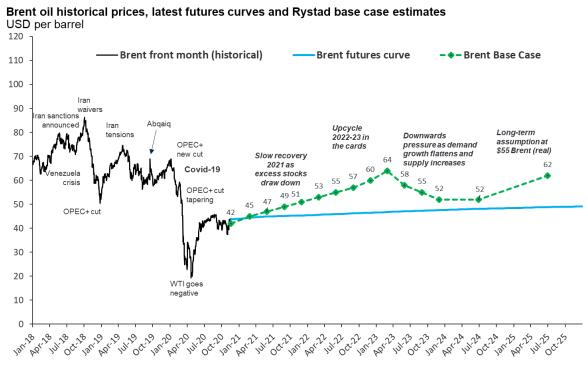


Figure 9: Rystad Energy Brent Oil forecast, as of 23 November 2020.

Based on the analysis by Rystad Energy (as shown in Figure 9), a recovery in oil prices is expected from early 2021 onwards, with Brent oil prices projected to rise to levels around USD50 per barrel by end-2021 and peaking at approximately USD60 per barrel in 2022. In the shorter term, positive news about the efficacy of potential vaccines during trials have lifted Brent prices.

Decarbonisation Strategy

We are now witnessing a transition towards greener sources of energy, including the reduction of carbon emissions across all sectors. Decarbonising is essential for us to reach compliance to the net zero goal of 2050 as committed to by the UK government and PETRONAS. Additionally, adopting decarbonisation strategies will help our business to remain relevant, investable and sustainable.

As part of that transition, our North Sabah operations have already installed solar photovoltaic and wind turbine systems to power a few of our remote platform jackets. Other decarbonising strategies under consideration include the reduction of upstream flaring, venting and fugitive emissions as well as investments in renewable energy assets and participation in nature-based solutions.

Concluding Remarks

As of the date of this report, we are nearing the end of CY2020. Through a period of grave global economic uncertainty, the activities of the Company, founded on operating safely and optimising costs, have continued without interruption.

For the North Sabah asset, a major capital project of drilling four development wells was executed below budgeted levels and has delivered production levels that have not been achieved since 2014. In the UK, new licences with discovered resources in close proximity to our existing or planned infrastructure have been secured as part of the UK's 32nd Licensing Round.

As for future growth and business development, the Group has been qualified to bid for various assets in the Southeast Asia region. In this regard, a multi-tranche exercise (raising of up to RM2.0 billion of CRPS, with RM203.6 million already raised under challenging conditions) has been approved by shareholders and has placed us in a position to react quickly and positively if we are successful in securing any of the assets we are targeting.

In summary, the Company has returned to profitability and our cash position remains strong. Over CY2020, we have demonstrated our agility and resilience to operate and grow in challenging market conditions. We believe market conditions will significantly improve in the coming quarters and we expect to be able to demonstrate, in parallel, improved business and operational performance.

By Order of the Board of Directors Hibiscus Petroleum Berhad 27 November 2020